### Investigation of surface defects and apparel manufacturing efficiency of fabrics woven from recycled cotton and blends

DOI: 10.35530/IT.071.03.1639

KALKANCI MIHRIBAN

### **ABSTRACT – REZUMAT**

### Investigation of surface defects and apparel manufacturing efficiency of fabrics woven from recycled cotton and blends

For a sustainable life, new strategies have come to the forefront relating to design, production and recycling processes in textiles and apparel manufacturing industries. In this study, woven fabrics consisting of weft threads from recycled cotton fiber, original cotton fiber and original polyester fiber (35%/65% polyester/recycled cotton, 35%/65% polyester/original cotton) were made to order in a textile firm and have been investgated in terms of surface defects and apparel manufacturing efficiency. The types and numbers of defects obtained during inspection were recorded and evaluated by using Pareto analysis. The percentage of surface/fabric defective products in all defects is 78.57% for 35%/65% polyester-recycled cotton fabrics and 69.09% for that in 35%/65% polyester-original cotton fabrics. The percentage of second quality products at the end of apparel manufacturing is 4.9% for recycled cotton fabric products and 2.75% for original cotton fabrics.

Keywords: recycled fabric, fabric quality, second quality, wastage, apparel manufacturing efficiency

## Analiza defectelor de suprafață și a eficienței producției de îmbrăcăminte pentru țesăturile din bumbac reciclat și în amestec

Pentru o dezvoltare durabilă, noi strategii sunt implementate privind procesele de proiectare, producție și reciclare în industria textilă și de îmbracăminte. În acest studiu, țesăturile realizate din bumbac reciclat, bumbac original și poliester original (35%/65% poliester/bumbac reciclat, 35%/65% poliester/bumbac original) au fost utilizate într-o companie producătoare de îmbrăcăminte și au fost analizate, în ceea ce privește defectele de suprafață și eficiența producției. Tipurile și numărul de defecte identificate în timpul inspecției au fost înregistrate și evaluate utilizând analiza Pareto. Procentul de produse cu defecte de suprafață din totalul defectelor este de 78,57%, pentru țesăturile din 35%/65% poliester/bumbac original. Procentul de produse de calitatea a doua, la sfârșitul producției de îmbrăcăminte este de 4,9% pentru produsele din țesături din bumbac reciclat și de 2,75% pentru țesăturile din bumbac original.

Cuvinte-cheie: tesătură reciclată, calitatea țesăturii, calitatea a doua, deșeuri, eficiența producției de îmbrăcăminte

### **INTRODUCTION**

The recycling issue has come into prominence due to exhaustion of natural sources as well as the fact that textiles is an industry that is harmful for the environment. Other environmentally-friendly applications in textiles are carried out with strategies including "clean production", "recover/reuse", "reduction of waste in the first place", "product modification", "recycle", "energy recovery", and "waste utilization". Because of great production volumes, approximately one million tons of waste are generated in Turkey by the textile industry each year. If total recovery would be possible, this would be equal to 17% of annual national unginned cotton [2]. It is guite difficult to investigate recycling in textile production issue under one title because raw material, machinery, energy types and costs, environmental interactions during processes and recyclability of products are not the same [3]. Recycling is mostly carried out during spinning. Open end spinning utilizes recycled fibers in great ratios, as the open-end rotor spinning method

allows use of shorter fibers compared to ring spinning [4].

However, the wastes that are generated in the end of apparel manufacturing processes are fabric roll start and end pieces (approximately 15% of whole fabric), spread cutting leftovers, and defective fabric pieces [3]. The wastage ratios of carded yarn production is 5.5–10.5%, combed yarn production is 12%, and this ratio approaches 23% at fabric and apparel manufacturing steps [5]. Significant raw material recovery can be achieved, if the wastes of the apparel manufacturing and spinning are utilized.

There are different methods of recycling including product recovery, chemical recovery and thermal recovery [6]. The structural and mechanical properties of fabrics produced from textile wastes, and their utilization areas [7–11], the utilization potential of polyester/cotton blend fabrics in composite materials [12] and production possibilities and production parameters of recycled yarns [13–18] have been the subjects of recent studies. However, studies relating

							Table 1				
FABRIC PROPERTIES											
Order	Weft thread	Weft thread	Density (t	hread/cm)	Weight	eight Roll T					
number	raw material	Ne	Warp	Weft	(g/m²)	number	(m)				
1	35% PES-65% r-Cotton	20/1	30	25	100	9	2372				
2	35% PES-65% Cotton	20/1	30	25	100	8	2360				

to the defects of fabrics produced from recycled fibers and their effect on the apparel manufacturing are not sufficient.

Defect formation during woven fabric production is inevitable regardless of the raw material. In the studies which have been conducted in toweling fabric [19] and apparel fabric [20, 21] weaving factories in order for determination and statistical evaluation of fabric defects, it was reported that 95% of problems which occur due to fabric defects can be solved by means of seven technical methods. These methods are flow chart, check sheet, cause effect diagram, histogram, scatter diagram, and control cards [22-23]. Woven fabric defects are deviations, which occur regionally, affect fabric appearance, change fabric structure and cause special changes in regional limitation [24]. Fabric defects have been defined by Turkish Standards Institute as "defects in fabrics which are caused by the yarn, auxiliary material, labor, machinery, equipment or working method, and can be seen and evaluated with eye and impair fabric appearance" [25].

In this study, it was aimed to determine and define defects that can be encountered on fabrics in a factory, which produces shirting fabrics from yarns of recycled cotton fibers and their blends (regenerated yarns, as known in the industry). The most common defects were investigated through Pareto analysis among statistical process control methods. Following, the efficiency of two fabrics made to order were compared by investigating defective pieces generated during sorting processes in apparel manufacturing and second-quality product amount formed at the end of production.

### **MATERIAL and METHOD**

### **Material**

The study has been carried out at a factory of yarnweaving (315 weaving machines) in Denizli (Turkey). This study has been conducted in a factory, located in Denizli province, (consisting of spinning and weaving mills), which has 315 weaving machines and produces home textiles (such as bedlinens) –, shirting, trouser and clothing fabrics. In the study, white shirting fabrics (weft threads of 35/65% polyester/recycled cotton and 35/65% polyester/original cotton) produced for two women's shirt orders were investigated. The warp thread was 100-denier polyester yarn for all fabrics which were woven with plain weave repeat. The recycled yarns were produced in the open-end spinning section of the mentioned factory. The recycled fibers were obtained from Uşak province. The length of the polyester staple fiber is 38 mm. In woven fabrics, both weft and warp threads influence the physical and mechanical properties of the fabrics. In the industry, polyester fibers are preferred in blends for avoiding problems that can occur due to recycled yarns. In this study, no changes have been made in warp density and type. On the other hand, only changes to weft threads were made. In table 1, the density and weight values of fabrics that were produced for orders are shown.

### Method

Woven raw fabrics were investigated manually by using a light board. The controls were carried out on the raw fabric. Pareto analysis, among statistical process control methods, was used for statistical analysis of defect numbers obtained from the fabric inspection.

The defects that are classified in fabric inspection sheets used in the current study can be grouped in three main classes; defects in weft direction, defects in warp direction and other defects. The defects in weft direction are full-width double wefts, half-width double wefts, full-width broken weft, half-width broken weft, stop mark, weft fiber in color, soiledgreased weft, thin-thick weft, excessive weft density. The defects in warp direction are broken warp, excessive warp density, loose-tight warp, warp fiber in color, stained-greased warp, thin thick warp, double warps, missing warp, temple mark; and other defects include hole/tear/burst, slub, bad selvedge, knot, batch difference, and ripple effect.

All fabrics are received to the factory in two batches and in white color. Shirts were cut and sewn in the apparel supplier of the factory in Denizli. Apparel manufacturing processes have been carried out and then apparel manufacturing efficiency, and second quality ratios were determined.

### **FINDINGS AND DISCUSSION**

# Woven fabric defect numbers and Pareto analysis

In table 2, the width, length and grams per square information of fabrics produced for the orders are shown. According to this, 9 rolls from the 35% PES – 65% r-Cotton fabric, and 8 rolls from the 35% PES – 65% Cotton fabric were investigated.

In total, 2372 meters of 35% PES - 65% r-Cotton and 2360 meters of 35% PES and 65% Cotton fabrics woven for orders were investigated and the obtained

STRUCTURAL PROPERTIES OF THE INVESTIGATED FABRICS														
35% PES-65% r-Cotton fabrics														
Fabric roll number	1	2	3	4	5	6	7	8	9					
Fabric roll length (m)	347	248	150	222	373	286	276	175	295					
Fabric roll width (cm)	159	160	161	159.5	160	160	161	160	160					
Weight (g/m <sup>2</sup> )	103	110	109	105	101	100	102	109	105					
		35% PI	ES-65%	Cotton fa	brics									
Fabric roll number	1	2	3	4	5	6	7	8	3					
Fabric roll length (m)	228	293	305	345	380	253	246	3	10					
Fabric roll width (cm)	160	159.5	160	160	159.5	160	160	16	61					
Weight (g/m <sup>2</sup> )	102	100	103	101	101	100	109	1(	)4					

fabric defects were recorded in inspection sheets. The defects in the outermost 3 centimeters of fabric width were ignored. In case there are more than one defects in a running meter of the fabric, the defect with the highest penalty points was recorded into the control card. Pareto analysis, among statistical process control methods, was used for the statistical analysis of the defect numbers obtained from the fabric inspection.

The numbers of defects obtained from 35% - 65% r-Cotton fabric rolls are given in table 3. Accordingly, the total number of defects obtained from 9 rolls is 293. The numbers of defects obtained from 35% - 65% Cotton fabric rolls are given in table 4. Accordingly,

Table 3

Table 2

NUMBERS OF	DEFECT	S FOUND	ON 35%	PES-65	% R-COT	TON FAB	RIC ROLI	_S	
Defect name	1st roll	2nd roll	3rd roll	4th roll	5th roll	6th roll	7th roll	8th roll	9th roll
Full-width double wefts	5	3	2	2	4	2	6	1	3
Double wefts half-width or less	3		3	3	4	2	2	2	2
Full-width broken weft					1				
Half-width broken weft	7	3	4	3	7	8	7	8	8
Stop mark	5	4	2	4	5	3	6	2	4
Fiber in color	3			1	4		3		1
Soiled-greased weft			2		3		5		
Thin-thick weft	4	3		3	5			3	
Excessive weft density						2			
Broken warp	4	4	3	6	5	4	4	2	1
Excessive warp density				1			1	1	1
Tight-loose warp					2				
Drawing-in defect				1				1	
Lattice			1						
Warp fiber in color	1								
Soiled-greased warp		1	1	2	3	1		3	
Thin thick warp						1			
Double warps						1			
Missing warp						1			
Temple mark					1				
Hole-tear-burst			1						
Slub		1		4	6		1	4	1
Bad selvedge	1	3			1	4	4		4
Knot				3	1	1	1	3	1
Soil grease stain		2			3		2		1
Number of defects in the roll	33	24	19	33	55	30	42	30	27
Total defect number					293				

								Table 4
NUMBERS OF	DEFECTS I		1 35% PES	6–65% CC	TTON FA	BRIC ROL	LS	
Defect name	1st roll	2nd roll	3rd roll	4th roll	5th roll	6th roll	7th roll	8th roll
Full-width double wefts	1	1	2	2	3	5	1	2
Double wefts half-width or less		2	2	3	4	2	2	3
Full-width broken weft		1			1			
Half-width broken weft	1	2	1	1	1	1	3	2
Stop mark	4	4	2	4	5	3	2	2
Fiber in color								
Soiled-greased weft					3	1		2
Thin-thick weft	1			3	2		3	
Excessive weft density			1					
Broken warp	4	2	1	8	5	4	1	3
Excessive warp density		1	1	1		1	1	
Tight-loose warp				2				
Drawing-in defect				1			1	
Lattice								1
Warp fiber in color			1					
Soiled-greased warp	1			2	4		3	1
Thin thick warp				1				
Double warps			1					
Missing warp	1							
Temple mark					1			
Hole-tear-burst								1
Slub	1	2	1	5	7	1	4	
Bad selvedge	3	4	4		1	4		
Knot		1	1	3	1	1	3	
Soil grease stain	2	1	1		3	2		
Number of defects in the roll	19	21	19	36	41	25	24	17
Total defect number				20	)2			

the total number of defects obtained from 8 rolls is 202.

In the defect report sheet, the defects are listed in descending order in terms of their numbers, and defect percentages and cumulative rates are given as in table 5.

Among the 25 woven fabric defects obtained from 35% - 65% r-Cotton fabric rolls, the Pareto diagram shown in figure 1 has been arranged in order to determine 80% of the defects based on data gathered from table 5. In the conducted Pareto analysis, it was seen that half-width broken weft (18.77%), stop mark (11.95%), broken warp (11.26%), full-width weft (8.42%), double wefts half width or less (7.17%), thin-thick weft (6.14%), slub (5.80%), bad selvedge (5.80%), fiber in color (4.10%) which take the highest 9 ranks constitute 80.55% of all defects.

Among the 25 woven fabric defects obtained from 35% PES – 65% Cotton fabric rolls, the Pareto diagram shown in figure 2 has been arranged in order to determine 80% of the defects based on data gathered from table 5. In the conducted Pareto analysis, it was seen that broken warp (13.86%), stop mark (12.87%), slub (10.40%), double wefts half-width or less (8.91%), full-width double wefts (8.42%), bad selvedge (7.92%), half-width broken weft (5.94%), soiled greased warp (5.45%), knot (4.95%) which take the highest 9 ranks constitute 78.71% of all defects.

Table 1

For the two fabric groups, if the first nine of twentyfive defect types can be avoided, it may be possible to decrease wastage amount by 80%.

When table 5, figures 1 and 2 are investigated, it will be seen that the rankings of defect types are different in 35% PES-65% r-Cotton and 35% - 65% Cotton fabrics. The half-width broken weft defect, which ranks the first and constitutes 18.77% of all defects in the 35%PES-65% r-Cotton fabric occurred due to the production method of the recycled cotton thread or fiber content. In the original fabrics, half-width broken weft defect descends to the seventh rank with a percent of 5.94%. It is thought that the strength of weft threads decreases due to the fiber quality in the recycled yarns and this leads to weft breaks. Ersoy and Senol reported in their study, related to yarn production from recycled fibers, that variations in mass per unit length increases based on yarn formation at high rotor speed and; hence, unevenness value

		DIS	TRIBUTION		S IN THE FABRICS	S							
Defect	35% PE	S-65% r-C	otton fabri	ics	35% PE	ES-65% Co	otton fabrie	cs					
order	Defect name	Number of defect	Defect percent	Cumulative percent	Defect name	Number of defect	Defect percent	Cumulative percent					
1	Half-width broken weft	55	18.77	18.77	Broken warp	28	13.86	13.86					
2	Stop mark	35	11.95	30.72	Stop mark	26	12.87	26.73					
3	Broken warp	33	11.26	41.98	Slub	21	10.40	37.13					
4	Full-width double wefts	28	9.56	51.54	Double wefts half-width or less	18	8.91	46.04					
5	Double weft half width or less	21	7.17	58.7	Full-width double wefts	17	8.42	54.46					
6	Thin thick weft	18	6.14	64.85	Bad selvedge	16	7.92	62.38					
7	Slub	17	5.8	70.65	Half-width broken weft	12	5.94	68.32					
8	Bad selvedge	17	5.8	76.45	Soiled-greased warp	11	5.45	73.76					
9	Fiber in color	12	4.1	80.55	Knot	10	4.95	78.71					
10	Soiled greased warp	11	3.75	84.3	Thin thick weft	9	4.46	83.17					
11	Soiled greased weft	10	3.41	87.71	Soil grease stain	9	4.46	87.62					
12	Knot	10	3.41	91.13	Soiled greased weft	6	2.97	90.59					
13	Soil grease stain	8	2.73	93.86	Excessive warp density	5	2.48	93.07					
14	Excessive warp density	4	1.37	95.22	Full-width broken weft	2	0.99	94.06					
15	Excessive weft density	2	0.68	95.9	Loose-tight warp	2	0.99	95.05					
16	Thin thick warp	2	0.68	96.59	Drawing-in defect	2	0.99	96.04					
17	Drawing-in defect	2	0.68	97.27	Excessive weft density	1	0.50	96.53					
18	Lattice	1	0.34	97.61	Lattice	1	0.50	97.03					
19	Warp fiber in color	1	0.34	97.95	Warp fiber in color	1	0.50	97.52					
20	Thin thick warp	1	0.34	98.29	Thin thick warp	1	0.50	98.02					
21	Double warps	1	0.34	98.63	Double warps	1	0.50	98.51					
22	Missing warp	1	0.34	98.98	Missing warp	1	0.50	99.01					
23	Temple mark	1	0.34	99.32	Temple mark	1	0.50	99.50					
24	Hole-tear-burst	1	0.34	99.66	Hole-tear-burst	1	0.50	100.00					
25	Full-width broken weft	1	0.34	100	Fiber in color	0	0.00	100.00					

increases. Cotton fibers are shorter than polyester fibers. Moreover, in a group of cotton fibers, fibers of different lengths and thicknesses are present. When this situation is taken into consideration, the unevenness of a thread increases with increment in its cotton content [26]. Thus, specifical defects present on recycled fabrics are half-width broken weft, thin thick weft and fiber in color defects.

Whereas half-width broken defect and thin thick weft defects are caused by yarn unevenness, another special defect found in recycled fabrics is fiber in color. In the first production step of recycled yarn manufacturing which is waste sorting, separation of colored fabric pieces and mixing of colored fibers during sorting are considered to be the reason for this defect.

The stop mark (11.95%), broken warp (11.26%), fullwidth double wefts (8.42%), slub (5.80%), bad selvedge (5.80%) defects found on 35% PES-65% r-Cotton fabrics are considered as mechanical and labor defects [25]. Consequently, these are defects not related to the production and quality of the recycled yarns but are defects that occur during weaving. The defects, which have been commonly encountered within the scope of this study, are given in figure 3.

### industria textilă

Table 5

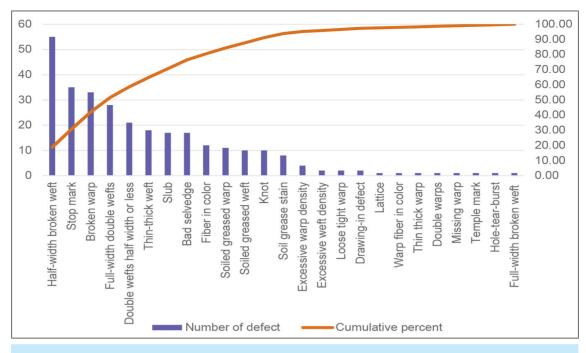


Fig. 1. Pareto diagram showing defect amounts found on 35% PES-65% r-Cotton fabrics

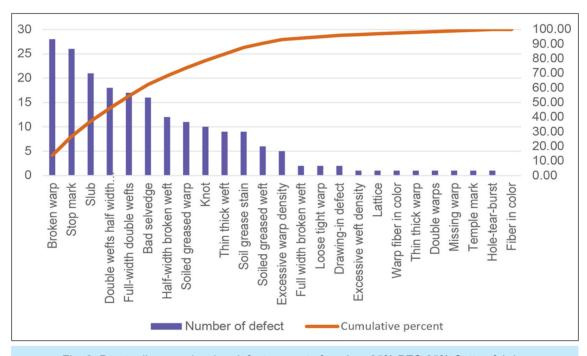
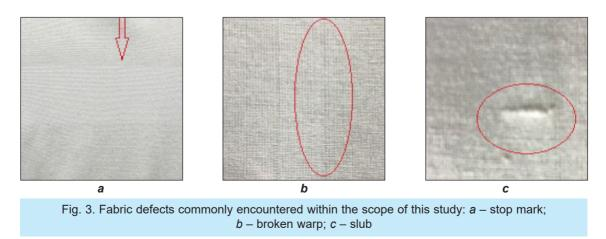


Fig. 2. Pareto diagram showing defect amounts found on 35% PES-65% Cotton fabrics



# Apparel manufacturing processes and percentage of second quality products

In total, 17 fabric rolls were sent to the cutting department were spread and cut. The marker efficiency values are given in table 6. The marker includes each one from four different sizes (36, 38, 40, 42). Each spread included 100 plies. 5 spreads were laid for 53% PES-65% r-Cotton and 5 for 35% PES-65% Cotton fabrics. Thus, total 10 spreads were laid. When the fabric roll ends, or when a fabric defect has to be cut out, splicing should be carried out to 4.9% and 2.75%, respectively. The difference between them is 2.15%.

After the production, the distributions of defects for the second quality products with irreparable defects are shown in table 8. These defects include cutting –measurement defects, dyeing-printing defects, sewing defects, thread-weaving defects and other defects. According to Table 8, the rates of weaving/ surface defective product in all defects are 78.57% and 69.09% for the 35% PES – 65% r-Cotton and 35% PES – 65% Cotton fabrics, respectively.

											Table 6			
CUTTING AND SPREADING INFORMATION OF THE ORDER														
Fabric type	Total fabric (m)	Planned amount to be cut	Number of rolls	Number of spreads	Assort- ment	CAD Efficiency (%)				Unit assortment length (m)				
35% PES–65% r-Cotton fabrics	2372	2000	9	5	4	84.6	83.4	84.8	81.4	82.3	1.15			
35% PES–65% Cotton fabrics	2360	2000	8	5	4	83.8	81.9	84.5	82.1	81.8				

Table 7

REALIZED ORDER INFORMATION												
Fabric typeTotal fabric length (m)Planned amount to be cutSplicing numberFirst quality (number)Second quality (number)Second quality order (%)												
35% PES-65% r-Cotton fabric	2372	2000	43	1902	98	4.9						
35% PES–65% Cotton fabric	2360	2000	29	1945	55	2.75						

Table 8

	THE DEFECTIVE PRODUCT DISTRIBUTION IN THE ORDER													
Fabric type	Cutting/ measurement defects (number)	Dyeing/ printing defect (number)	Sewing defect (number)	Weaving/ surface defect (number)	Others	Second quality (number)	Second quality rate based on weaving (%)							
35% PES–65% r-Cotton fabric	13	4	1	77	3	98	78.57							
35% PES–65% Cotton fabric	11	3	2	38	1	55	69.09							

avoid incomplete fabric pieces. For 35% PES-65% r-Cotton and 35% PES, 65% Cotton fabrics 43 and 29 splicing actions were carried out respectively. For each splicing, the overlapping fabric length was between 20 and 60 cm. Once spreading and cutting oprations have been completed, the enumerated product pieces were bundled, labeled and dispatched to the sewing room. After the sewing processes, 100% product quality inspection was carried out and the first and second quality items were separated.

In table 7, the first and second quality ratios obtained at the end of production are given. According to this, the second quality product ratio for 35% PES-65%r-Cotton and 35% PES-65% r-Cotton fabrics are

### CONCLUSIONS

This study has been conducted in order to define and determine defects encountered in weaving and apparel production processes of fabrics manufactured from recycled yarns and equivalent original yarns.

After weaving, 293 defects have been reported in 2372 meters of fabric produced by using 35% PES – 65% r-cotton yarn in weft and 202 defects have been reported in 2360 meters of fabric produced by using 35% PES – 65% cotton yarn in weft. After the production, it was seen that the ranking of defect types shows difference between 35% PES – 65% r-Cotton and 65% Cotton fabrics. By use of Pareto analysis

technique, a number of defect types have been arranged in terms of their prominence. By this means, the most important fabric defects in recycled fabrics have been determined. The specific defect types confronted in recycled fabrics have been observed as half-width broken weft defect, thin-thick weft defect and fiber in color defect. It is not possible to avoid all fabric defects found during woven fabric quality inspection. However, it is necessary to carefully plan arrangements and developments related to recycled varn manufacturing which is the first step of production in order to take the process under control and to attain required product quality. It is impossible to avoid all undesired fabric defects in the final product before their occurrence. However, via reduction of defective production, the require product quality can be achieved and operating costs can be substantially decreased.

At the end of apparel production, the fabric/surface defective product rates in all defects for 35% PES – 65% r-Cotton and 35% PES – 65% Cotton fabrics were 78.57% and 69.09%, respectively. The fabric/ surface defective product increase in shirts produced from 35% PES – 65% r-Cotton fabrics was 9.48%. At the end of the production, percentage of the second quality products for 35% PES – 65% r-Cotton and 35% PES – 65% cotton fabrics were 4.9% and

2.75%, respectively. When the two fabrics produced at the same construction, under the same conditions and in the same factory, are compared, it can be said that the difference stems from recycled threads. However, when the positive environmental contributions and economical advantages of recycled yarns are taken into consideration, this difference should be ignored.

Based on its positive effect on the price and environment, the importance of yarn and fabric production from recycled raw material is growing day by day. Nevertheless, standardization of quality is needed for recycled yarns. More research study is necessary related to production of higher quality recycled yarns and fabrics more efficiently.

It is suggested that determination of various mechanical and physical properties of fabrics produced from recycled yarns of different fiber blends and blend ratios and improvement of these properties can be the subject of future research.

### ACKNOWLEDGEMENT

The author acknowledges employees and directors of CNF Tekstil and Osman Canlı Tekstil who contributed to the experimental work.

### REFERENCES

- [1] Eser, B., Çelik, P., Çay, A., Akgümüş, D., Sustainability and Recycling Opportunities in the Textile and Apparel Sector, In: Journals of Textiles and Engineer, 2016, 23, 101, 43–60
- [2] Altun, Ş., Recycling of Textile Pre-consumer and Post-Consumer Wastes and Its Environmental and Economical Effects, Uşak Ticaret ve Sanayi Odası Raporu, 2016
- [3] Güngör, A., Palamutçu, S., İkiz, Y., *Cotton Textiles and the Environment: Life Cycle Assessment of a Bathrobe*, In: Textile and Apparel, 2009, 19, 3, 197–205
- [4] Merati, A.A., Okamura, M., Producing Medium Count Yarns from Recycled Fibers with Friction Spinning, In: Text. Res. J., 2004, 74, 7, 640–645
- [5] Altun, Ş., Revealing the General Profile of the Textile and Garment Waste and Recycling Facility in Turkey, Project no. 109Y008, 2010
- [6] Wulfhorst, B., Textile Technology, Translation Demir, A, Torun, A.R., İstanbul, 2003, 295–300
- [7] Umar, M., Shaker, K., Ahmad, S., Nawab, Y., Umair, M., Maqsood, M., *Investigating the Mechanical Behavior of Composites Made from Textile Industry Waste*, In: The Journal of The Textile Institute, 2017, 108, 5, 835–839
- [8] Bjo, S., Aronsson, J., Henriksson, G., Persson, A., Textile Qualities of Regenerated Cellulose Fibers from Cotton Waste Pulp, In: Textile Research Journal, 2018, 88, 21, 2485–2492
- [9] Silva, R., Byrne, N., Utilization of Cotton Waste for Regenerated Cellulose fibres: Influence of Degree of Polymerization on Mechanical Properties, In: Carbohydrate Polymers, 2017, 174, 89–94
- [10] Inoue, M., Yamamoto, S., Performance and Durability of Woven Fabrics Including Recycled Polyester Fibers, In: Journal of Textile Engineering, 2004, 50, 2, 25–30
- [11] Larney, M., Van Aardt, A.M, Case study: Apparel Industry Waste Management: A Focus on Recycling In South Africa, In: Waste Management & Research, 2010, 28, 36–43
- [12] Zoua, Y., Reddya, N., Yang, Y., Reusing Polyester/Cotton Blend Fabrics for Composites, In: Composites Part B: Engineering, 2011, 42, 4, 4, 763–770
- [13] Duru, P.N., Babaarslan, O., *Determining an Optimum Opening Roller Speed for Spinning Polyester/Waste Blend Rotor Yarns*, In: Textile Research Journal, 2003, 73, 10, 907–911
- [14] El-Nouby, G.M., Hairiness of Yarns Made of Recycled Waste Fabric, In: J. Appl. Sci. Res., 2007, 3, 10, 972–976
- [15] Halimi, T.M., Ben Hassen, M., Azzouz, B., Sakli, F., Effect of Cotton Waste and Spinning Parameters on Rotor Yarn Quality, In: Journal of The Textile Institute, 2007, 98, 437–442
- [16] Kaplan, S., Göktepe, Ö., Investigation into Navel Selection for Rotor Spinning Machine Using Cotton Waste, In: Fibres & Textiles in Eastern Europe, 2006, 14, 3, 58–62

- [17] Wanassi, B., Azzouz, B., Hassen, M.B., Recycling of Post-industrial Cotton Wastes: Quality and Rotor Spinning of Reclaimed Fibers, In: International Journal of Advanced Research, 2015, 3, 6, 94–103
- [18] El-Nouby, G.M., Recycled Yarn from Textile Waste Part I: Recycled Yarn Hairiness, In: Egy. J. Text. & Polym. Sci. & Tech., 2006, 11
- [19] Ala, D.M., İkiz, Y., Defect Detection of Velvet Bathrobe Fabrics and Grading with Demerit Point Systems, In: Pamukkale University Journal of Engineering Sciences, 2015, 21, 7, 288–295
- [20] Ala, D.M., İkiz, Y., A Statistical Investigation for Determining Fabric Defects That Occur During Weaving Production, In: Pamukkale University Journal of Engineering Sciences, 2015, 21, 7, 282–287
- [21] Kısaoğlu, Ö., Fabric Quality Control Systems, In: Pamukkale University Journal of Engineering Sciences, 2006, 12, 2, 233–241
- [22] Patır, S., İstatistiksel Proses Kontrol Teknikleri ve Kontrol Grafiklerinin Malatya'daki Bir Tekstil (İplik Dokuma) İşletmesinde Bobin Sarım Kontrolüne Uygulanması, In: The Journal of Social Economic Research., 2009, 9, 18, 231–249
- [23] Dülgeroğlu, K.Ö., A Statistical Quality Control System in a Medium-Scale Weaving Mill: II. Control of Loom Stoppages, In: Pamukkale University Journal of Engineering Sciences, 2010, 16, 3, 303–313
- [24] Dülgeroğlu, K.Ö., A Statistical Quality Control System in a Medium-Scale Weaving Mill: I. Control of Fabric Defects, In: Pamukkale University Journal of Engineering Sciences, 2010, 16, 3, 291–301
- [25] Turkish Standards Institute, Definition and Terminology Relating to Woven Fabric Defects, Ankara, Türkiye, TS 471 ISO 8498, 2005
- [26] Ersoy, Y., Şenol, M.F., Type of Raw Material and Production Parameters Effect on Yarn Quality: An Application on Open-End Spinning, In: The Journal of Graduate School of Natural and Applied Sciences of Mehmet Akif Ersoy University, 2017, 8, 1, 96–107

### Author:

### KALKANCI MİHRİBAN

Pamukkale University, Denizli Vocational School of Technical Sciences, Camlaraltı Mah. Fakülte Cad. no. 30, 20160, Kınıklı/Denizli, Turkey

**Corresponding author:** 

KALKANCI MİHRİBAN e-mail: mkalkanci@pau.edu.tr